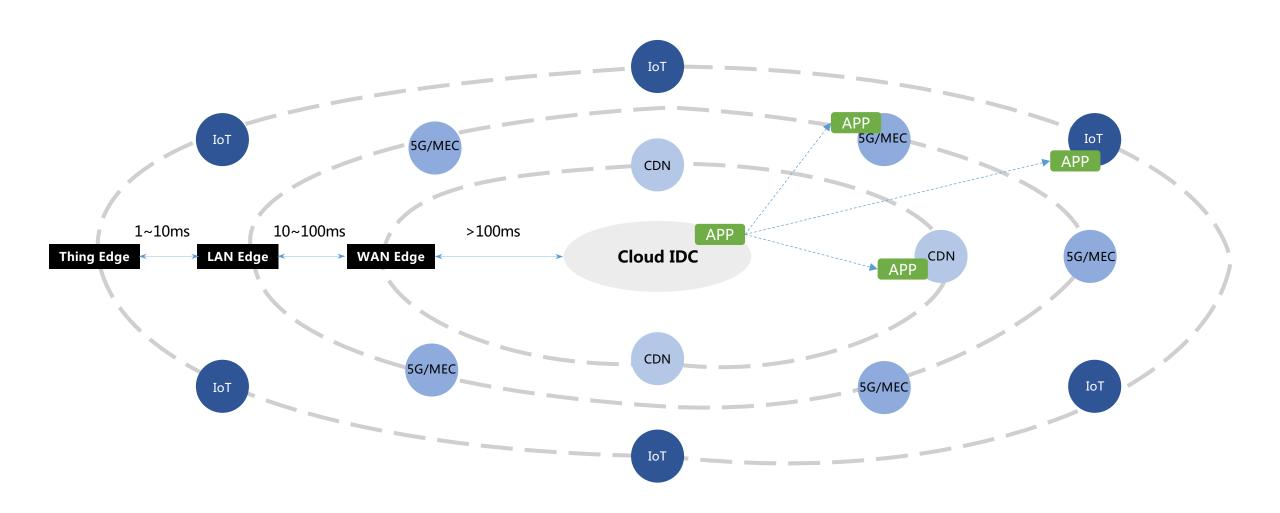
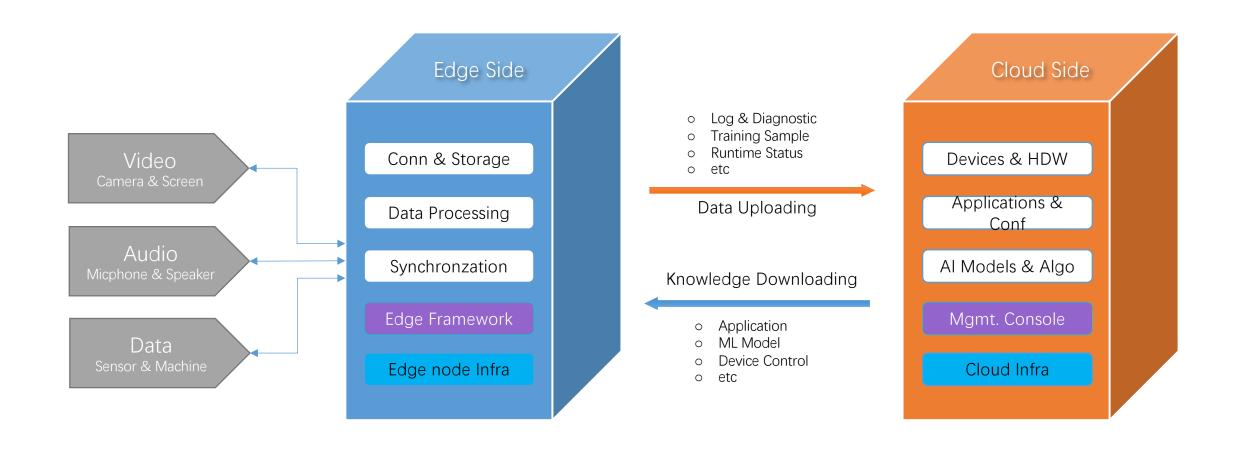


## **Computing is everywhere**





## Fusion between the Cloud and the Edge





# \*BAETYL

- Launched in 2017 as Baidu IntelliEdge, open source in 2018
- Join LFEdge umbrella in 2019
- Provide Cloud Native environment for all applications and Al services
- Unified management for both cloud and edge
- Unified security model and data privacy protection
- Vendor neutral, Apache License

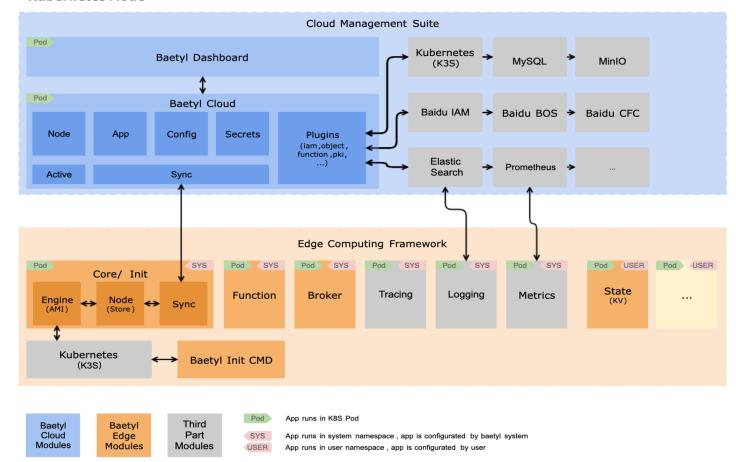
https://baetyl.io/



## **Baetyl Architect**

- Leverage Kubernetes
- Edge cluster, multiple node
- Open-source management
  - · baetyl-cloud
  - with OpenAPI
- Self upgradable
  - Baetyl is running as a Pod
- More integrated services
  - Local KV storage
  - Logging & Tracing
  - Remote metrics report

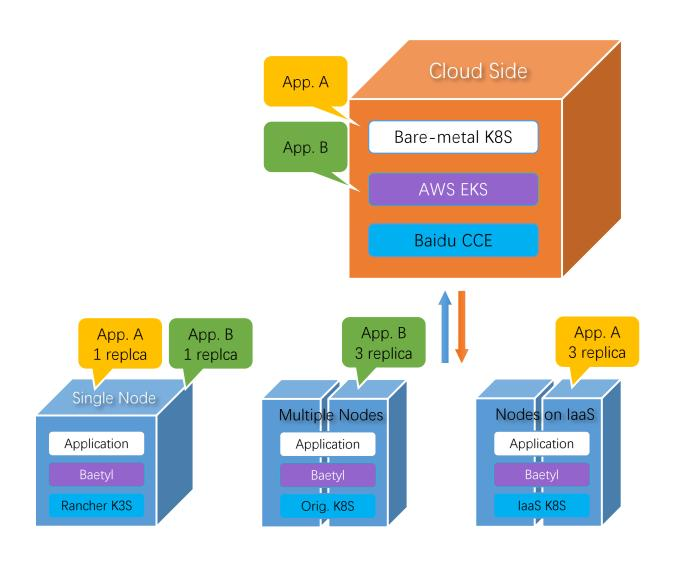
#### **Kubernetes Mode**





## Open ecosystem, Vendor neutral

- □ A Cluster-to-Cluster design
  - ✓ inspired by K8S Federation
  - ✓ self-scheduling
  - ✓ local load balance & failover
- ■No \*modification\* to kubelet
  - ✓ no specified K8S vendor requirement
  - ✓ no specified K8S version requirement
- ☐ Full K8S semantics in edge instance
  - ✓ Pod, Deployment & Service
  - ✓ DaemonSet
  - ✓ ConfigMap & Secret







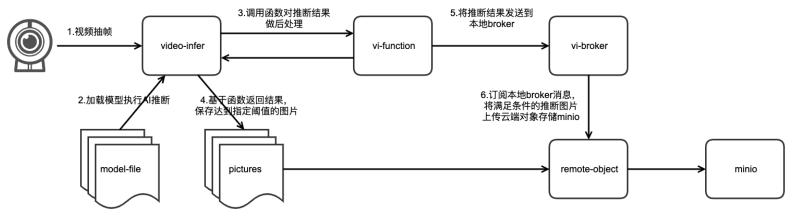
#### Workflow:

- 1. Load AI model
- 2. Sampling video as images
- 3. Do inference, accelerated by Al chipset
- 4. Save target image
- 5. Send result to next process node
- 6. Push target image into cloud

#### Steps:

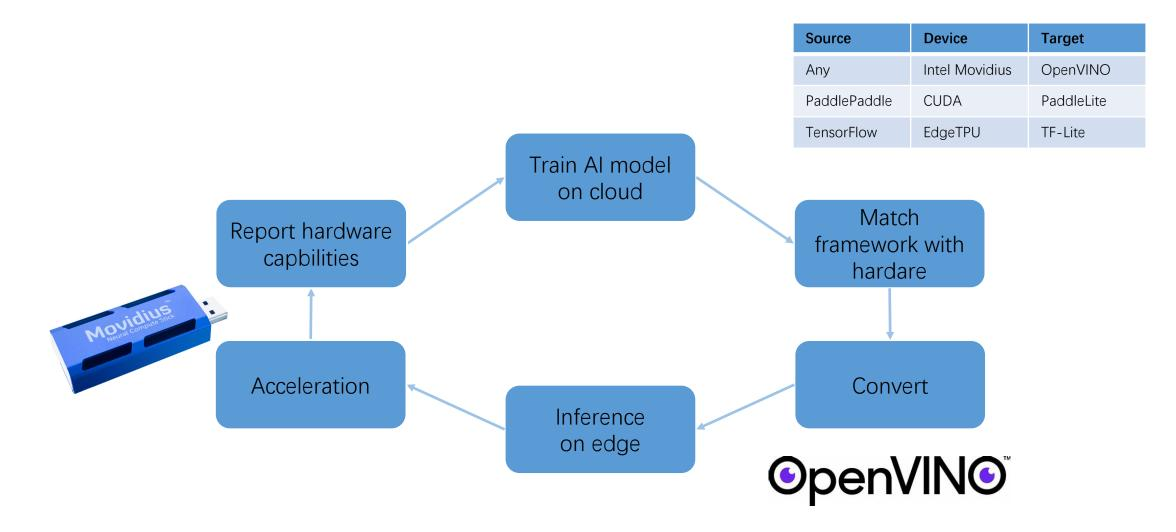
- 1. Power on
- 2. Connect camera to POE line
- 3. Connect Al chipset to USB port





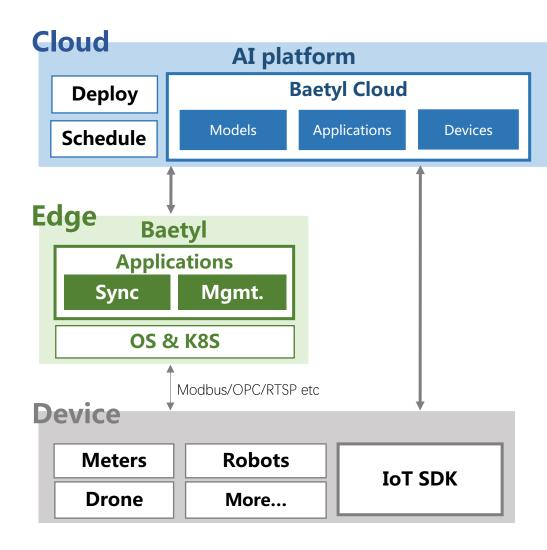


### AI auto convert





## Implementing Smart Grid by Baidu IntelliEdge solution



#### The AI platform includes:

- Cloud management suite, responsible for batch distribution and configuration update of AI applications
- Local client, supports deployment on the edge and end, and is responsible for AI application start-stop and state management at the edge layer and end-side

#### Edge service includes:

- When the local client is deployed on the edge node, the cloud delivers the application to the edge layer, the edge layer collects the terminal data of the device layer, implements prediction and inference on the edge node.
- When the local client is deployed on the terminal device, it is applied to the terminal under the cloud, and prediction and inference are realized on the terminal.




## **Intelligent quality inspection**

#### **Issues**

- Model deployment time is long
- Training data collection is complex
- Spare parts quality inspection cloud inference delay affects quality inspection speed

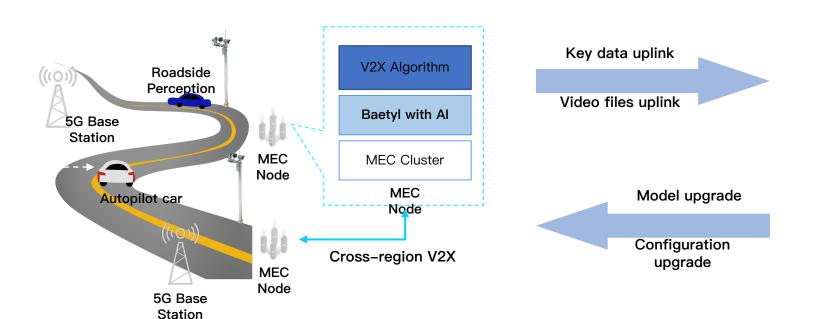
#### **Effects**


- Model deployment went from 1 day to 1 minute
- Automatic collection of training data and automatic upload to the cloud
- Edge Al inference realizes edge quality inspection and improves quality inspection efficiency





## Using Baidu IntelliEdge to achieve vehicle-road collaboration





Over 60% reduction in automatic driving costs to help solve cross-regional road synergy challenges

Global optimization of a wide range of multi-base station nodes



https://baetyl.io/ https://github.com/baetyl/baetyl https://github.com/baetyl/baetyl-cloud

mailto:baetyl@lists.lfedge.org lfedge.slack.com/#baetyl

Baidu Cloud IoT <a href="https://iot.baidu.com/">https://iot.baidu.com/</a>

百度智能云AloT 天工小助手

扫码添加了解更多行业资讯



